

REU Site *Plant Biology* & *Conservation - From Genes to* Ecosystems

Introduction

Exotic plants have been shown to alter soil ecosystems. As the exotic plant becomes established, they cultivate specific microbial communities in their rhizosphere and develop distinctive soil properties that may negatively influence the growth of other plants¹.

Hemerocallis (daylily) is a burgeoning invasive species² but little information exists on how *Hemerocallis* could modify belowground processes.

The goals of this study were to: 1) examine the environmental correlates of *Hemerocallis*; 2) test the functioning of the *Hemerocallis* soil microbe community; and 3) use these data to assess the invasive potential of Hemerocallis.

Methods

Collection of Samples Soil and root samples were collected from under *Hemerocallis* plants (the sphere of influence) and adjacent plants in the Chicago Botanic Garden (*n*=20).


Mycorrhizal root colonization Percent root colonization was determined for the 20 *Hemerocallis* stands.





Environmental correlates Comparison of fungal: bacterial

ratio, extracellular enzymes of C and N cycling, levels of soil C, N and P under *vs* outside stands.

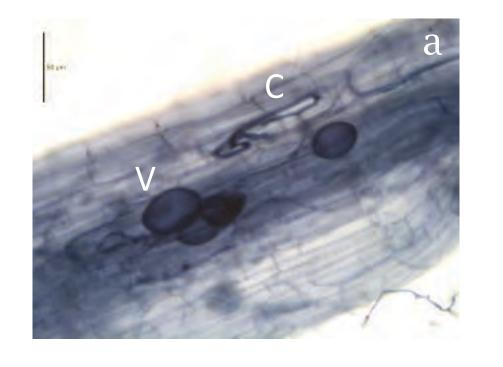


Functioning *Zea mays* bioassay: root, shootbiomass, shoot N, and mycorrhizal root colonization measurements were collected.

Daylilies: Perfect Perennial or Insidious Invader? Stephanie Neal¹, Boyce Tankersley² and Louise Egerton-Warburton² ¹University of Miami, s.neal@miami.edu ²Chicago Botanic Garden

Results

Mycorrhizal Root Colonization in Hemerocallis



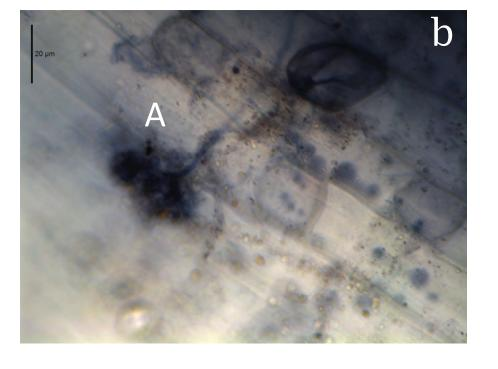
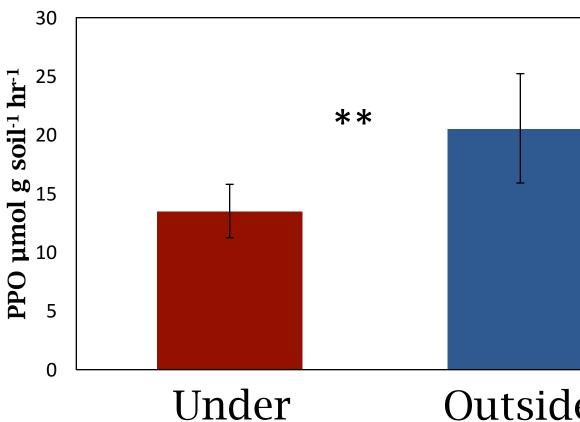
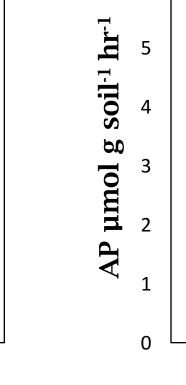
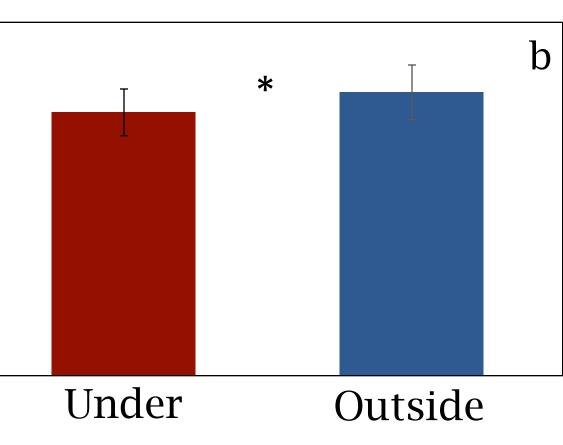


Figure 1: Mycorrhizal structures seen: (a) Coil (C), vesicles (V); (b) arbuscule (A); (c) hyphae.

Environmental Correlates of Hemerocallis

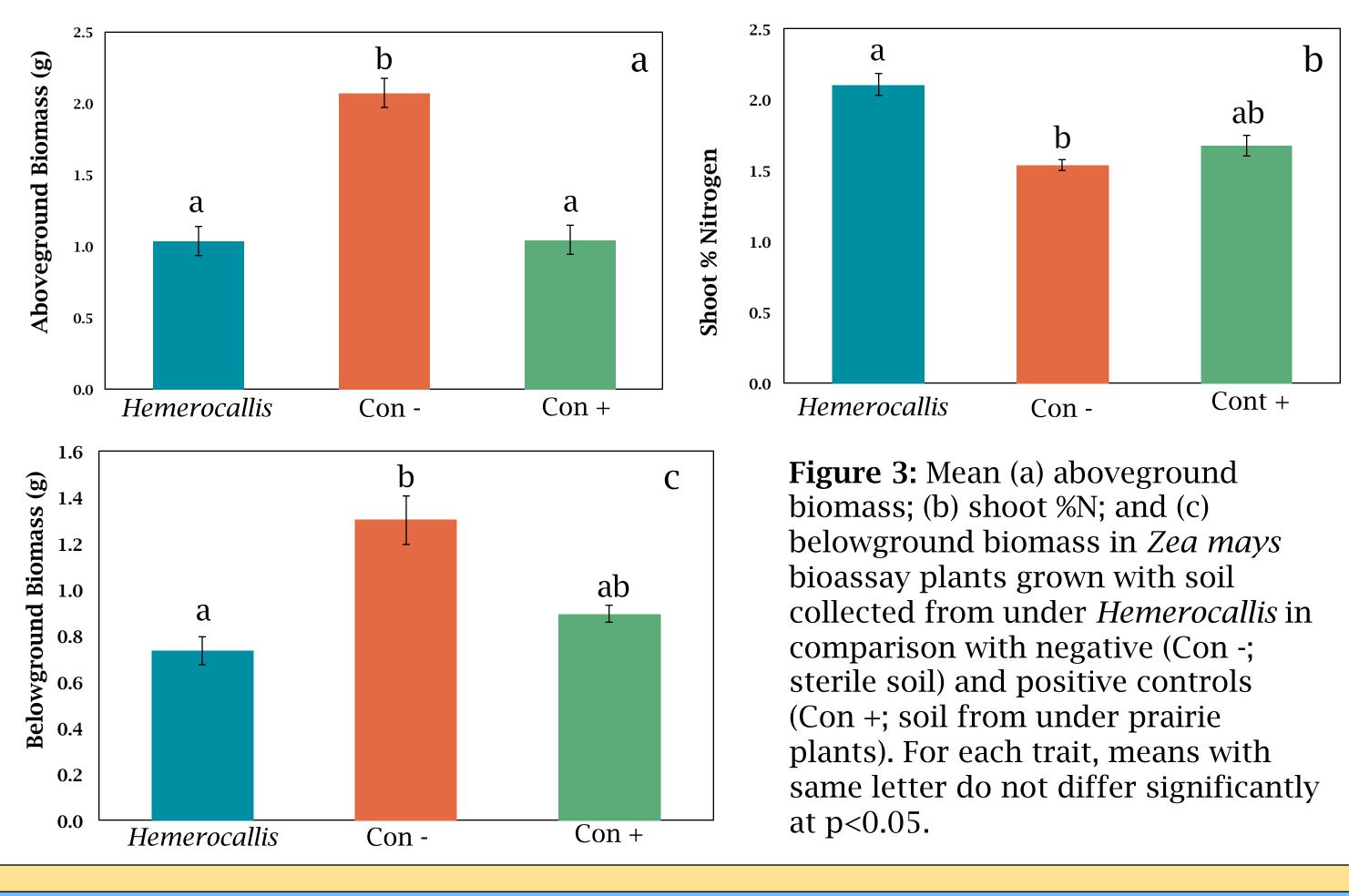






Outside

Figure 2: Mean activity of (a) phenol oxidase (PPO) and (b) acid phosphatase (AP) enzymes under and outside of *Hemerocallis* stands. **means differ significantly at p<0.05; *means differ significantly at p<0.10.



Hemerocallis Microbial Community Functioning

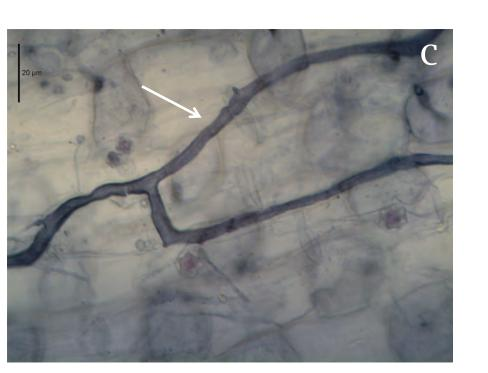
Citation

¹ Wolfe, B. E., & Klironomos, J. N. (2005). Breaking new ground: Soil communities and exotic plant invasion. *BioScience*, 55(6), 477–487. <u>http://doi.org/10.1641/0006-3568(2005)055[0477:BNGSCA]2.0.CO;2</u> ² Undersander, D., Utegaard, R., Manager, L., Claire, E., Exposition, C., Claire, E., ... Prairie, S. (n.d.). Invasive Plant Association of Wisconsin.

Acknowledgments

I would like to thank Louise for her mentorship and support throughout this research project. Mereida Flukes, Bob and Charleen Shaw, and Steve Finkelman for their help in the lab and the field. An immense thank you Brian Clark and greenhouse staff for taking care of the bioassay plants. We would also like to thank NSF grant DBI-1461007 for making this research possible.









Results

Mycorrhizal root colonization. *Hemerocallis* roots were highly colonized by arbuscular mycorrhizal fungi (Fig. 1). On average, roots were primarily colonized by hyphae (50.5%) and vesicles (28.7%) with lower levels of colonization by coils (15.2%) and arbuscules (5.4%).

Environmental correlates. There was no significant difference in fungal: bacterial ratio, levels of soil C, N and P between soils under *versus* outside the *Hemerocallis* stand. Only the activity of two enzymes, phenol oxidase (PPO; Fig. 2a) and acid phosphatase (AP; Fig. 2b), differed with activity significantly higher outside *versus* under *Hemerocallis*.

Microbial community functioning. Plants grown with *Hemerocallis* rhizosphere soils had significantly reduced above- (Fig. 3a) and belowground biomass (Fig. 3c) and increased shoot %N (Fig. 3b) in comparison to the controls. There was no significant relationship between mycorrhizal root (hyphae, vesicles, coils, arbuscules) and above- and belowground biomass, or shoot %N. (p>0.05).

Conclusions

Hemerocallis has the potential to be an effective invader by modifying soil nutrient cycling and the growth of plants.

The reduction in PPO and AP activity under *Hemerocallis* suggests that rhizosphere microbes produce lower levels of enzymes required to break down recalcitrant litter (PPO) and solubilize P (AP). These changes may disrupt soil C and P cycling.

Microbial communities associated with *Hemerocallis* also suppressed the growth of plants. Changes in mycorrhizal abundance do not appear to be part of the invasive process.

Future directions: Future studies on *Hemerocallis* should incorporate the use of DNA-based tools to determine if there has been a shift in the microbial community. Additionally, future studies should include larger samples sizes to further investigate established trends and encompass variations in the samples.

CHICAGO BOTANIC GARDEN 2016 Research Experiences for Undergraduates Program